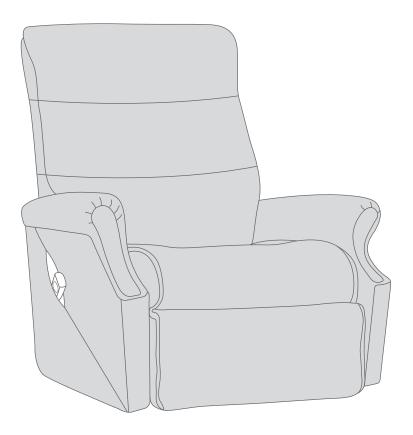
THE POWER TO SIT, STAND & RECLINE AT THE TOUCH OF A BUTTON.

The Luxury Lift Powered Recliner combines exclusive patented IMG technology with unsurpassed comfort. It offers you reliability and convenience in the safest and most easily operated lift recliner on the market.



BENEFITS

EXCLUSIVE TECHNOLOGY

A patented design keeps the chair base stable as the seat and the back are raised for greater stability and superior ergonomic support.

EASY OPERATION

Large, hand-held control with oversized buttons allows you to select lift, recline, and return to home position effortlessly.

CONVENIENT FEATURES

Side pocket storage keeps the hand control always within reach. Pocket storage offers also room for books and magazines.

BATTERY BACKUP

All chairs come with battery backup SMPS transformer allowing user to exit chair even when there is a power

ADJUSTABLE HEAD AND NECK SUPPORT.

Exclusive adjustment system that allows your head and neck to rest in an infinite number of comfort positions. It can easily be adjusted by a handgrip.

COLD-CURE MOLDED FOAM. This space-age material encases the interior steel frame and sinuous springs, allowing for body-friendly curvatures to be covered with glove-fitted upholstery. This guarantees absolute comfort and durability.

2 DISTINCT SIZES AVAILABLE - WITH THE

SAME DESIGN. All IMG relaxers are available in two different sizes to assure a perfect fit for your comfort requirements. LF & LFS Layton is available with chaise (214-314).

NORWEGIAN QUALITY. All IMG products meet the highest quality standards. The construction is based on a hard wood and steel frame with IMG's unique molded foam.

WARRANTY



See warranty policy for more details.



Integrated footstool Effortless reclining



and neck support





Lumbar support

Lift chair

LAYTON LIFT CHAIR ONE MOTOR

within reach. Pocket storage offers also room for

books and magazines.



FUNCTIONS



INTEGRATED FOOTSTOOL



EFFORTLESS RECLINING



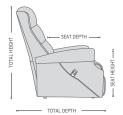
ADJUSTABLE HEAD-AND NECK SUPPORT

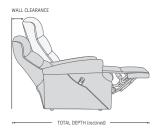


LIFT CHAIR

DIMENSIONS







*OPTIONAL "SUPPORT" (S) **MOTOR FUNCTION**



Lift the chair up with a touch of a button.

Return to home position can be done effortlessly.

The "Support" (S) Motor Function is optional on the LFS214 and LFS314 and provides Power operated Headrest and Neck support as well as Power Lumbar support.



3oth	functions	е	nh	ance	effort	th	
natur	al curvatur	е	of	your	spine	giving	yοι
elaxi	ng support.						

CHAIR SIZE	TOTAL WIDTH	TOTAL DEPTH	TOTAL HEIGHT	SEAT WIDTH	SEAT HEIGHT	SEAT DEPTH	TOTAL DEPTH (reclined)	WALL CLEARANCE REQUIREMENT
LF214 Layton standard size with chaise	81 cm / 31.8 in	92 cm / 36.2 in	103 - 142 cm / 40.5 - 55.9 in	50 cm / 19.6 in	49 cm / 19.2 in	55 cm / 21.6 in	151 cm / 59.4 in	20 cm / 7.8 in
LF314 Layton large size with chaise	86 cm / 33.8 in	92 cm / 36.2 in	105 - 143 cm / 41.3 - 56.2 in	55 cm / 21.6 in	49 cm / 19.2 in	56 cm / 22 in	151 cm / 59.4 in	20 cm / 7.8 in
LFS214 Layton standard size with chaise	81 cm / 31.8 in	92 cm / 36.2 in	106 - 143 cm / 41.7 - 56.2 in	50 cm / 19.6 in	49 cm / 19.2 in	55 cm / 21.6 in	151 cm / 59.4 in	20 cm / 7.8 in
LFS314 Layton large size with chaise	86 cm / 33.8 in	92 cm / 36.2 in	107 - 144 cm / 42.1 - 56.6 in	55 cm / 21.6 in	49 cm / 19.2 in	56 cm / 22 in	151 cm / 59.4 in	20 cm / 7.8 in

 $^{^{*}}$ The dimensions are approximate and may vary with +/-2cm



